

14 June 2023

21027 Sunflower Consolidated SD Phase I / Report Number 003

Overcast / 70 ° F

201 Park Court, Suite B

Ridgeland, MS 39157 Date / Time

P 601.790.9432

F 888 281 0547

One Jackson Place, Suite 250

188 East Capitol Street

Jackson, MS 39201-2100

P 601.352.5411

F 601.352.5362

Contract

UpChurch Services, LLC

13 June 2023 / 11:30 AM

Weather / Temp

30%

Sched Conformance +/- 00 days

Work in Progress

Est % Complete

Plumbing Demo and Install **Electrical Conduit Install**

Present at Site

UpChurch Plumbing Employees Robinson Electric Workers

Paul Purser, DBA

161 Lameuse Street. Suite 201

Biloxi, MS 39530

P 228.374.1409

F 228.374.1414

Observations On site at Lockard Elementary, workers were working their way through

> the north corridor toilets; some demo and some install was going on at the same time. Carriers have been installed in these spaces. Throughout

the campus, mechanical units have been installed.

On site at Aw James Elementary, workers were installing electrical boxes and conduit near the auditorium. Plumbers were working in the south toilet rooms. Carrier walls in these rooms have been sheathed with

concrete board.

On site at Drew Hunter Middle School, no workers were present. Work has been performed throughout for mechanical unit install. Toilet rooms

have been demoed and carrier walls have been sheathed.

On site at Ruleville Middle School, no work was being performed due to

school testing.

Items to Verify

Action Required

None None

Report By:

paul purser, Architect

Dale | Bailey, an Association

Terry Green / Steven Kovac / Scott Upchurch (Upchurch)

Miskia Davis / Lillie Robey / Marvin Hawkins (SCCSD)

Gary Bailey / Mark Pipper / Jason Stewart (BPM)

Russ Blount / Paul Purser / Sabrena Patrick (DBA)

Tom Schaeffer / Will Grigg / William Knight (M)

Jason Kackley / Al Guynes (GSK) Chris Green / Larry Scott (TPS)

Jennifer Baughn / Barry White (MDAH)

dalepartners.com baileyarch.com

Architects Who Know Education



Figure 1 – Lockard Units Stored in Exterior Walkway Space



Figure 2 – Lockard Typical Unit Install at Ceilings



Figure 3 – Lockard North Wing Wall Carriers



Figure 4 – Lockard North Wing Toilet Work



Figure 5 – Lockard North Wing Fountains




Figure 6 – Lockard North Wing Wall Carriers



Figure 7 – Lockard North Wing Wall Carriers




Figure 8 – Lockard 2nd from North Wing Toilet Demo



Figure 9 – Lockard Ceiling Unit Typical Install without Ceilings



Figure 10 – Drew Hunter Central Toilets



Figure 11 – Drew Hunter Central Toilets



Figure 12 – Drew Hunter Fountains



Figure 13 – Drew Hunter Central Toilets



Figure 14 – Drew Hunter Typical Ceiling Unit Install




Figure 15 – Drew Hunter Gym Fountains




Figure 16 – Drew Hunter Gym Toilets



Figure 17 – Drew Hunter Gym Toilets




Figure 18 – AW James Typical Wall Unit Set



Figure 19 – AW James South Toilets




Figure 20 – AW James South Fountains



Figure 21 – AW James South Toilets




Figure 22 – AW James Electrical



Figure 23 – AW James Electrical



Figure 24 – RMS Exterior Unit Install