

## Architect's Field Report

201 Park Court, Suite B

15 January 2021

Ridgeland, MS 39157

18059-AOI Academy of Innovation / Report Number 053

P 601.790.9432

Contract **Century Construction** 

F 888.281.0547

14 January 2021 / 9:45 AM

One Jackson Place, Suite 250

161 Lameuse Street, Suite 201

Weather / Temp

Date / Time

Overcast / 44 ° F

188 East Capitol Street Jackson, MS 39201-2100

Est % Complete

85%

P 601.352.5411

Sched Conformance + 112 days

F 601.352.5362

Paint Work

Work in Progress

Ceiling Gird Installation

Finish Electrical Finish Plumbing

Mechanical

Biloxi, MS 39530 P 228.374.1409

**Curtain Wall Installation** 

F 228.374.1414

Joey Moore, CC Paul Purser, DBA

Present at Site Observations

Arriving on site, I entered the building from the North 2<sup>nd</sup> floor entry. Metal trim installers were at work in this area. Inside, floor sealant

application was in progress at the central building. At the east building, cutting or grinding was creating a large amount of dust; plastic was installed to prevent the intrusion of this to where sealant was being applied but there was still a large amount of dust coming into the main

structure. Painters were also at work here in the central space.

Items to Verify

None

**Action Required** 

None

Report By:

2021.01.1

17:28:52 5/

Paul Purser, AIA, LEED AP Dale | Bailey, an Association

Wilson Little / Joey Moore / Allison Wood (CC)

Chad Shealy / Shaquita Burke / Christi Kilroy (VWSD)

Gary Bailey / Jason Stewart / Mark Pipper (BPM)

Russ Blount / Will Commarato / Candy Failor (DBA)

Brandon McKay / Austin Newell (WGK)

Jason Kackley / Al Guynes (GSK)

Chris Green / Larry Scott (TPS)

Jerrry Montgomery (SM)

dalepartners.com baileyarch.com

Architects Who Know Education



Figure 1 – Metal Trim Install at North Elevation



Figure 2 – Canopy Paneling is On-going (Contractor to delete light on right column)



Figure 3 – North Entry




Figure 4 – Admin Area Floor Sealant




Figure 5 – East Building Work Creating Dust Even with Plastic Barrier




Figure 6 –Paint at Central Upper Floor



Figure 7 – Complete Lab at Upper Central Floor



Figure 8 – Complete Lab at Upper Central Floor




Figure 9 – Egress Stair Progress



Figure 10 – Egress Stair Progress



Figure 11 – Central Lower Floor Still Requires Work




Figure 12 – Central Lower Floor Still Requires Work



Figure 13 – Floor Sealant is Ongoing; This area has a lot of discoloration and possible debris trapped in sealant and will need further review as to it's acceptability when dry




Figure 14 – Gym Progress



Figure 15 – Cafeteria Progress




Figure 16 – Cafeteria Progress