

## Architect's Field Report

201 Park Court, Suite B	21 November 2020	
Ridgeland, MS 39157 P 601.790.9432	18059-AOI Academy of Innovation / Report Number 050	
F 888.281.0547	Contract	Century Construction
One Jackson Place, Suite 250	Date / Time	20 November 2020 / 2:30 PM
188 East Capitol Street	Weather / Temp	Clear / 62 ° F
Jackson, MS 39201-2100	Est % Complete	65%
P 601.352.5411	Sched Conformance	+ 68 days
F 601.352.5362	Work in Progress	Panel Installation Stucco Work
161 Lameuse Street, Suite 201		Awning Installation
Biloxi, MS 39530	Present at Site	Paul Purser, DBA
P 228.374.1409	Observations	Installers were putting together the Vitruvian Man at the North
F 228.374.1414		Elevation. Also, at the North elevation, awning installers were at work installing the roof covering at the main drop-off's awning.
		Stucco workers have built scaffolds in this area and have begun installing metal lather in preparation for stucco install.
		On the inside, Painters were continuing there work throughout.
	Items to Verify	None
	Action Required	None.
	Report By:	

Paul Purser, AIA, LEED AP Dale | Bailey, an Association

cc: Wilson Little / Joey Moore / Allison Wood (CC) Chad Shealy / Shaquita Burke / Christi Kilroy (VWSD) Gary Bailey / Jason Stewart / Mark Pipper (BPM) Russ Blount / Will Commarato / Candy Failor (DBA) Brandon McKay / Austin Newell (WGK) Jason Kackley / Al Guynes (GSK) Chris Green / Larry Scott (TPS) Jerrry Montgomery (SM)

dalepartners.com baileyarch.com Architects Who Know Education



Figure 1 – The Vitruvian Man



Figure 2 – Panel Installation is Ongoing



Figure 3 – Awning Covering Installation is Ongoing



Figure 4 – Awning Covering Installation is Ongoing



Figure 5 – Stucco work has begun at the main Entrance



Figure 6 – Stucco work has begun at the main Entrance




Figure 7 – Metal Paneling and Curtain Wall at the Entrance



Figure 8 – Main Entry Foyer



Figure 9 – Millwork at Main Entrance Check In



Figure 10 – Ceiling Paint Work




Figure 11 – Main Lobby



Figure 12 – Paint Work is Ongoing



Figure 13 – Paint Work is Ongoing



Figure 14 – Partition Wall Installation is Ongoing



Figure 15 – Partition Wall Installation is Ongoing



Figure 16 – Partition Wall Installation is Ongoing




Figure 17 – Painted Ceilings



Figure 18 – Paint at Gym