

Architect's Field Report

201 Park Court, Suite B	05 August 2020 18059-AOI Academy of Innovation / Report Number 043	
Ridgeland, MS 39157		
P 601.790.9432		
F 888.281.0547	Contract	Century Construction
One Jackson Place, Suite 250	Date / Time	04 August 2020 / 12:15 PM
188 East Capitol Street	Weather / Temp	Clear / 88 ° F
Jackson, MS 39201-2100	Est % Complete	60%
P 601.352.5411	Sched Conformance	+ 68 days
F 601.352.5362	Work in Progress	Aluminum Storefront Installation Glass Installation
161 Lameuse Street, Suite 201		Plumbing Installation
Biloxi, MS 39530		Handrail Installation Drywall Installation
P 228.374.1409		Metal Panel Installation
F 228.374.1414		Electrical Installation
	Present at Site	Paul Purser, DBA
	Observations	I arrived on site, noting continued work on several fronts. High wall Aluminum Storefront installation has begun and is ongoing at the Entry Vestibule. Also, glazers were on site installing glass at previously installed storefront framing. Inside, Electricians and plumbers were working throughout the North structure.
		Drywallers were taking lunch in the gymnasium where up to 80% of drywall has been installed. In the east structure, drywall hanging appears near completion.
		Welders were working in the main lobby installing handrail.
	Items to Verify	None
dalepartners.com	Action Required	None
	Report By:	
	Paul Purser, AIA, LEED AP Dale Bailey, an Association	
	cc: Wilson Little / Joey Moore / Allison Wood (CC) Chad Shealy / Shaquita Burke / Christi Kilroy (VWSD) Gary Bailey / Jason Stewart / Mark Pipper (BPM) Russ Blount / Will Commarato / Candy Failor (DBA) Brandon McKay / Austin Newell (WGK) Jason Kackley / Al Guynes (GSK) Chris Green / Larry Scott (TPS) Jerrry Montgomery (SM)	

dalepartners.com baileyarch.com Architects Who Know Education



Figure 1 – Metal Siding Substrates Installed



Figure 2 – Aluminum Storefront at Entry Vestibule




Figure 3 – Aluminum Storefront in Progress



Figure 4 –Blocking Installed at Versatile Teaching Spaces



Figure 5 – Core Drills at 2nd Floor Bathroom



Figure 6 – Drywall Installed at Gym



Figure 7 – Drywall Reveal Installed at Gym




Figure 8 – Moveable Partitions Track Installed



Figure 9 – Lip at Main Stair and 3rd Floor (Recommendations to correct?)



Figure 10 – Handrail Work is Ongoing




Figure 11 – Installed Curved Handrail



Figure 12 – Asphalt Installed at Drive




Figure 13 – Mitered Corners at Metal Siding



Figure 14 – Metal Siding Install is Ongoing



Figure 15 – Welded Handrail Corner at Main Lobby



Figure 16 – Handrail Installation at Main Stair