

## Architect's Field Report

201 Park Court, Suite B

08 May 2020

Date / Time

Ridgeland, MS 39157

18059-AOI Academy of Innovation / Report Number 034

P 601.790.9432 F 888.281.0547

Contract Century Construction

07 May 2020 / 10:30 AM

One Jackson Place, Suite 250

161 Lameuse Street, Suite 201

Weather / Temp

Clear / 74 ° F

188 East Capitol Street Jackson, MS 39201-2100

Est % Complete 58

58%

P 601.352.5411

Sched Conformance

e + 68 days

F 601.352.5362

4/ 1 ' D

**Interior Framing** 

Work in Progress

Welding @ Roof Joists and Decking

Sheathing Install

Roofing Installation

00

Mechanical & Plumbing Rough-INs

Biloxi, MS 39530 P 228.374.1409 F 228.374.1414

Joey Moore, CC

Wilson Little, CC

OAC Meeting Members Will Commarato, DBA Paul Purser, DBA

Observations

Present at Site

After our monthly construction meeting, I walked the site with Will Commarato. New progress has been made on exterior siding with the

installation of furring strips. In other areas of the bundling, sheathing is still being installed, but on the east end, furring strips have now been

partially installed.

At the upper level, interior framing is ongoing but much progress has been made. Roofing on the West section of building is 75% complete.

Items to Verify

None

**Action Required** 

None

Report By:

Paul Purser, LEED AP

Dale | Bailey, an Association

cc: Wilson Little / Joey Moore / Allison Wood (CC)

Chad Shealy / Shaquita Burke / Christi Kilroy (VWSD)

Gary Bailey / Jason Stewart / Mark Pipper (BPM)

Russ Blount / Will Commarato / Candy Failor (DBA)

Brandon McKay / Austin Newell (WGK)

Jason Kackley / Al Guynes (GSK)

Chris Green / Larry Scott (TPS)

Jerrry Montgomery (SM)

dalepartners.com baileyarch.com

Architects Who Know Education



Figure 1 – East Structure



Figure 2 – Furring Installed at Waterproofed Exterior




Figure 3 – Exterior Wall Light Gauge Framing Ongoing



Figure 4 – Interior Framing at Upper Level in ongoing



Figure 5 – Upper Level Interior Framing



Figure 6 – North Upper Versatile Teaching Space



Figure 7 – Upper Level Looking SE; exterior sheathing is ongoing



Figure 8 – West Section of structure roof Hatch Detail



Figure 9 – Roof Decking Installed



Figure 10 – Furr Down @ Stairwell



Figure 11 – West Section of Roof Parapet



Figure 12 –Roof Curb Detail



Figure 13 – Roofing is Ongoing



Figure 14 – West Parapet




Figure 15 – First Level Lobby 151




Figure 16 – A rough Patch has been made here (Data 126); Will this be Repaired Further?



Figure 17 – Sprinkler System Work in Ongoing




Figure 18 – Sprinkler System Work in Ongoing




Figure 19 –Lower Level Foundation Wall; Water is most likely from rain intrusion



Figure 20 – North Elevation on West End of Structure



Figure 21 – North Elevation on East End of Structure



Figure 22 – North Entry Look SE



Figure 23 – North Entry Look S



Figure 24 – North Entry Look SW