

## Architect's Field Report

201 Park Court, Suite B

01 May 2020

Date / Time

Ridgeland, MS 39157

18059-AOI Academy of Innovation / Report Number 033

P 601.790.9432 F 888.281.0547

Contract **Century Construction** 

30 April 2020 / 1:45 PM

One Jackson Place, Suite 250

Weather / Temp Clear / 73 ° F

188 East Capitol Street

41%

Jackson, MS 39201-2100

P 601.352.5411 F 601.352.5362 Sched Conformance + 71 days

Work in Progress

Est % Complete

Welding @ Roof Joists and Decking

Sheathing Install

Roofing Installation

161 Lameuse Street, Suite 201 Biloxi, MS 39530

Mechanical & Plumbing Rough-INs

**Interior Framing** 

P 228.374.1409

Joey Moore, CC

F 228.374.1414

Paul Purser, DBA

Observations

Present at Site

I arrived on site by the job site trailer. I began my walk on the east side of the building, where I met Joey Moore who was working with the sprinkler subcontractor on setting up a pressure test. We discussed future and ongoing plans for site. Roof work appears to be on pace and should be installed as scheduled. Glass for exterior walls is still a couple of weeks out. Interior framing is ongoing, but as I walked the interiors of the building, I noted that it is guite far along at the lower levels.

Items to Verify

None

**Action Required** 

None

Report By:

Paul Purser, LEED AP

Dale | Bailey, an Association

Wilson Little / Joey Moore / Allison Wood (CC)

Chad Shealy / Shaquita Burke / Christi Kilroy (VWSD)

Gary Bailey / Jason Stewart / Mark Pipper (BPM) Russ Blount / Will Commarato / Candy Failor (DBA)

Brandon McKay / Austin Newell (WGK)

Jason Kackley / Al Guynes (GSK)

Chris Green / Larry Scott (TPS)

Jerrry Montgomery (SM)

dalepartners.com

baileyarch.com

Architects Who Know Education



Figure 1 – East Structure




Figure 2 – Pressure Test on Sprinklers Ongoing in east section



Figure 3 – Drain Outlet for Sprinklers



Figure 4 – Furr Downs Installed Throughout East Building Section



Figure 5 – Furr Downs also Installed at Windows




Figure 6 – Plumbing Rough In is Ongoing



Figure 7 – Central Building Section Roof Framing



Figure 8 – Decking Installed at Central Roof Section



Figure 9 – Roof Decking Installed



Figure 10 – Furr Down @ Stairwell




Figure 11 – Main Stairwell




Figure 12 –Roof Work in West Section of Structure



Figure 13 – Parapet Sheathing is Ongoing



Figure 14 –Back Section of Roof @ West Building Section



Figure 15 – Roofing Material Lifted



Figure 16 –Corner of Parapet Walls



Figure 17 – Parapet Wall Section




Figure 18 – Furr Downs and Interior Framing @ Middle Floor



Figure 19 –Interior Framing @ Middle Floor: Corridor 153



Figure 20 – Interior Framing @ Middle Floor: Lobby 150



Figure 21 – Interior Framing @ Middle Floor: Reception 101




Figure 22 – Interior Framing @ Middle Floor: TWR 106




Figure 23 – Interior Framing @ Middle Floor: Bathrooms 128 & 129



Figure 24 – Interior Framing @ Middle Floor: Entry to Teaching Space 120




Figure 25 – Interior Framing @ Middle Floor: CorChorus 121



Figure 26 – Interior Framing @ Middle Floor: Sped 122



Figure 27 – Interior Framing @ Middle Floor: Teaching Space 120



Figure 28 – Interior Framing @ Middle Floor: Teaching Space 120



Figure 29 – Exterior Sheathing Is Ongoing



Figure 30 – Exterior Sheathing Is Ongoing




Figure 31 – South Elevation of Central Building Portion



Figure 32 – South Elevation of Central Building Portion