

## Architect's Field Report

201 Park Court, Suite B

18 December 2019

Ridgeland, MS 39157

18059-AOI Academy of Innovation / Report Number 013

P 601.790.9432 F 888.281.0547

Contract Century Construction

17 December 2019 / 3:50 PM

One Jackson Place, Suite 250

188 East Capitol Street Weather / Temp

Date / Time

Clear / 39 ° F

Jackson, MS 39201-2100

Est % Complete 24%

P 601.352.5411

F 601.352.5362

Sched Conformance +/- 00 days

<sup>01.352.5362</sup> Work in Progress

Foundation Work – Formwork

Sewer Lining

161 Lameuse Street, Suite 201

Present at Site

Joey Moore, Century Construction

Foundation Crew Paul Purser, DBA

Biloxi, MS 39530 P 228.374.1409 F 228.374.1414

Observations

I spoke with Joey Moore initially and reviewed plans for the next weeks'

schedule. He said everything was moving along just fine.

I noted steel deck has been installed and Mr. Moore mentioned that this was so that erectors could hang steel below deck but that concrete

would not be poured until the first of the year.

Retaining walk on the lower level continued with removing forms and

installing new forms at next level.

Items to Verify

None

Action Required

None

Report By:

Paul Purser, AIA, LEED AP, Partner Dale | Bailey, an Association

cc: Wilson Little / Joey Moore / Allison Wood (CC)

Chad Shealy / Shaquita Burke / Christi Kilroy (VWSD)

Gary Bailey / Jason Stewart / Mark Pipper (BPM)

Russ Blount / Will Commarato / Candy Failor (DBA)

Brandon McKay / Jason Kackley / Al Guynes (WGK)

Chris Green / Larry Scott (TPS)

Jerrry Montgomery (SM)

dalepartners.com

baileyarch.com

Architects Who Know Education



Figure 1 – Red Steel Erected




Figure 2 – Field Weld (typical)



Figure 3 – Steel Deck Installed at Upper Level




Figure 4 – Spot Welds through Decking (typical)



Figure 5 – Steel Joists Laid out and ready for Deck



Figure 6 – Sewer Line Trenching



Figure 7 – North Entry Looking WSW



Figure 8 – North Entry Looking S



Figure 9 – North Entry Looking ESE



Figure 10 – Foundation Work at Lower Level



Figure 11 – Bracing and Walk Boards for Foundation Work (typical)



Figure 12 – Lower Level SW Corner looking E



Figure 13 – Grass has Taken Root




Figure 14 – Removed Forms from Retaining Wall (dirt side)