

Architect's Field Report

201 Park Court, Suite B Ridgeland, MS 39157 P 601.790.9432 F 888.281.0547	20 June 2020	
	18053-Vicksburg Junior High School / Report Number 013	
	Contract	Paul Jackson & Son
One Jackson Place, Suite 250	Date / Time	18 June 2020 / 9:30 AM
188 East Capitol Street	Weather / Temp	Clear / 86 ° F
Jackson, MS 39201-2100	Est % Complete	24%
P 601.352.5411	Sched Conformance	+ 00 days
F 601.352.5362	Work in Progress	None
161 Lameuse Street, Suite 201	Present at Site	Jeff Porter, Paul Jackson & Son Paul Purser, DBA
Biloxi, MS 39530	Observations	Arriving, I met Mr. Porter at the Job Site trailer. He mentioned that
P 228.374.1409		things were going well without many delays.
F 228.374.1414		I walked the site, starting at the main entry in the West Parking area where the addition is currently being laid out. Batter boards are up footings should be started soon.
		Inside, I walked the main hall and noted painting has begun in the east wing as well as flooring install.
		Continued work on the east bathrooms is ongoing. Framing has been performed and plumbing in ongoing in these areas.
		Ductwork installers were performing pressure tests on their ducting while I was inside.
		Walking the south hall, I reviewed paint work. There are many touch ups required as well as the cleaning of fixture plates. There are some coverage issues in several areas and many door jambs need to be re cut. I have included pictures in this report as examples, but this is not an exhaustive list.
	Items to Verify	None
	Action Required	None
	Report By:	

Paul Purser, AIA, LEED AP Dale | Bailey, an Association cc: Austin Stults / Jeff Porter / Kipp Ready (PJS) Chad Shealy / Shaquita Burke / Christi Kilroy (VWSD) Gary Bailey / Jason Stewart / Mark Pipper (BPM) Russ Blount / Candy Failor (DBA) Brandon McKay / Austin Newell (WGK) Jason Kackley / Al Guynes (GSK) Chris Green / Larry Scott (TPS) Tom Schaeffer / Tad Hoffpauir (SDG)



Figure 1 – Site Work is Ongoing



Figure 2 – Storm Sewer Installed



Figure 3 – Backfill Completed at Retaining Wall




Figure 4 – Paint work in the East Hall Classrooms



Figure 5 – Flooring at the East Hall



Figure 6 – Flooring Prep after Paint



Figure 7 – East Bathrooms




Figure 8 – East Bathrooms



Figure 9 – Plumbing in MECH 215-B



Figure 10 – Plumbing in MECH 215-B




Figure 11 – New Wall at EDF's out side of MECH 215-B



Figure 12 – Flooring at the East Hall



Figure 13 – South Hall Door Jambs Need Touch Up



Figure 14 – Paint on Light Switch Covers (typical)



Figure 15 – Retaining Wall



Figure 16 – Non-Matching Colors at Many Wall Surfaces



Figure 17 – Paint on Light Switch Covers (typical)



Figure 18 – Pour Coverage Below Windows



Figure 19 – Incomplete Coverage in many places



Figure 20 – Pour Coverage Below Windows




Figure 21 – Pour Coverage




Figure 22 – Pour Coverage Above Door