

## Architect's Field Report

201 Park Court, Suite B

03 March 2020

Ridgeland, MS 39157

18053-Vicksburg Junior High School / Report Number 001

P 601.790.9432 F 888.281.0547

Contract Paul Jackson & Son

Date / Time

02 March 2020 / 4:45 PM

One Jackson Place, Suite 250

Weather / Temp

Cloudy / 70 ° F

188 East Capitol Street Jackson, MS 39201-2100

Est % Complete

2%

P 601.352.5411

F 601.352.5362

Sched Conformance + 00 days

.5362 Work in Progress

Asbestos Abatement

Ceiling Demo

161 Lameuse Street, Suite 201

Present at Site

Observations

Dan Duvall (PJS)

Biloxi, MS 39530

Paul Purser, DBA

P 228.374.1409

radir disci, DDF

F 228.374.1414

Arriving on site, I met Dan Duvall, PJS. He was serving as superintendent while left Porter was in OSHA Classes. We walked the project together

while Jeff Porter was in OSHA Classes. We walked the project together.

Abatement at building to be demolished is near completion. Ceiling tile

and grid removal is on-going.

2<sup>nd</sup> Floor Bathroom demolition has been performed.

Items to Verify

None

Action Required

None

Report By:

Paul Purser, AIA, LEED AP, Partner Dale | Bailey, an Association

cc: Austin Stults / Jeff Porter / Chasity Cupstid (PJS)
Chad Shealy / Shaquita Burke / Christi Kilroy (VWSD)
Gary Bailey / Jason Stewart / Mark Pipper (BPM)
Russ Blount / Candy Failor (DBA)
Brandon McKay / Austin Newell (WGK)
Jason Kackley / Al Guynes (GSK)
Chris Green / Larry Scott (TPS)
Tom Schaeffer (SDG)

dalepartners.com baileyarch.com

Architects Who Know Education



Figure 1 – Building Abatement before Demolition



Figure 2 – Building Abatement before Demolition



Figure 3 – Building Abatement before Demolition



Figure 4 – Building Abatement before Demolition




Figure 5 – Ceiling Tiles and Grid Removal at 2<sup>nd</sup> Floor




Figure 6 – Ceiling Tiles and Grid Removal at 2<sup>nd</sup> Floor



Figure 7 – Bathroom Demo at 2<sup>nd</sup> Floor E-217A



Figure 8 – Bathroom Demo at 2<sup>nd</sup> Floor E-217B




Figure 9 – Temp Wall to Block Construction at Second Floor



Figure 10 – Ceiling Tile Removal On-Going



Figure 11 – Ceiling Tile Removal at Second Floor Classrooms




Figure 12 – Ceiling Tile Removal at Second Floor Classrooms




Figure 13 – Ceiling Tile Removal at Second Floor Classrooms



Figure 14 – Ceiling Tile Removal at Second Floor Classrooms




Figure 15 – Ceiling Tile & Grid Removal at First Floor



Figure 16 – Ceiling Tile & Grid Removal at First Floor Bathrooms



Figure 17 – Ceiling Tile Removal at First Floor Classrooms



Figure 18 – Ceiling Tile Removal at First Floor Classrooms



Figure 19 – Ceiling Tile & Grid Removal at First Floor



Figure 20 – Ceiling Tile Removal at First Floor