

Architect's Field Report

| 201 Park Court, Suite B Ridgeland, MS 39157 P 601.790.9432 F 888.281.0547 | 21 October 2020 | |
|--|---|--|
| | 18050-South Park Elementary / Report Number 021 | |
| | Contract | Paul Jackson & Son |
| One Jackson Place, Suite 250 | Date / Time | 20 October 2020 / 12:45 PM |
| 188 East Capitol Street | Weather / Temp | Clear / 77 ° F |
| Jackson, MS 39201-2100 | Est % Complete | 55% |
| P 601.352.5411 | Sched Conformance | + 00 days |
| F 601.352.5362 | Work in Progress | Painting Awning Structure Install |
| 161 Lameuse Street, Suite 201 | | Sidewalk Concrete Install Parapet Install |
| Biloxi, MS 39530 | Present at Site | Wes Gill, PJS |
| P 228.374.1409 F 228.374.1414 | | Paul Purser, DBA |
| Γ 220.374.1414 | Observations | Arriving on site, I met Wes Gill at the rear addition. He was installing blocking at the roof parapet. Per our discussion, the project is progressing according to schedule. |
| | | Inside, flooring has been installed and painters were at work touching up. Base at the new floor is of good workmanship, however it does not have preformed corners as required in specifications. |
| | Items to Verify | None |
| | Action Required | Install Preformed Corners |
| | Report By: | |
| | | 2020.10.2 |

Paul Purser, AIA, LEED AP Dale | Bailey, an Association

cc: Austin Stults / Wes Gill (PJS) Chad Shealy / Shaquita Burke / Christi Kilroy (VWSD) Gary Bailey / Jason Stewart / Mark Pipper (BPM) Russ Blount / Abigail Raper / Candy Failor (DBA) Brandon McKay / Austin Newell (WGK) Jason Kackley / Al Guynes (GSK) Chris Green / Larry Scott (TPS) Tom Schaeffer / Brian Champlin / Tad Hoffpauir (SDG)

dalepartners.com baileyarch.com Architects Who Know Education



Figure 1 – Awning Columns Set



Figure 2 – Sidewalk Install



Figure 3 – Sidewalk Install



Figure 4 – Sidewalk Install



Figure 5 – Sidewalk Install



Figure 6 – Sidewalk Install



Figure 7 – Back Corner of Addition



Figure 8 – Back Corner of Addition



Figure 9 – Base Installed; preformed corners are required at inside and outside corners per spec




Figure 10 – Interior Door Panels Installed




Figure 11 – VCT Flooring Installed



Figure 12 – Ceiling Tile Installed



Figure 13 – Crooked Vent at Ceiling Requires Correction




Figure 14 – Preformed Corners Required