

30 September 2021

18045-BOW Bowmar Elementary / Report Number 035

201 Park Court, Suite B	Contract	Paul Jackson & Son
Ridgeland, MS 39157	Date / Time	30 July 2021 / 1:30 PM
P 601.790.9432	Weather / Temp	Overcast / 80 ° F
F 888.281.0547	Est % Complete	99%
One Jackson Place, Suite 250	Sched Conformance	+61 days
188 East Capitol Street	Work in Progress	Electrical Repair
Jackson, MS 39201-2100	Present at Site	Jason Bennett, VWSD
P 601.352.5411		Paul Purser, DBA
F 601.352.5362	Observations	On site, work is ongoing. It does not appear that the punch list has moved much since it's issue but other work has been completed (ie floor
161 Lameuse Street, Suite 201		and chair installation at the auditorium). Terrazzo work has also begun and is nearing completion. There are a few items in this field report that
Biloxi, MS 39530		need addressing. Down the main hall, paint drips have not been cleaned
P 228.374.1409		from the existing floor and are now waxed over. There are several scars
F 228.374.1414		in the terrazzo as well that show through and should be buffed out while installers are on site.
		There has been an attempt to close up the gap between the southern classrooms in the new addition, but there is still a lot of sound transmission which may be due to a gapping between the steel and soffit above recent repairs. Please investigate and fill with insulation.
		Pay attention to figures 15 and 16 in this report as they are a hazard to the individuals occupying this building.
	Items to Verify	None
	Action Required	None
	Report By:	

Paul Purser, AIA, LEED AP Dale | Bailey, an Association

cc: James Brock / Jimmy White (PJS) Chad Shealy / Bill Sanderford (VWSD) Gary Bailey / Jason Stewart / Mark Pipper (BPM) Russ Blount / Travis Altsman / Abigail Raper / Candy Failor (DBA) Tom Schaeffer / Will Grigg (M) Kevin Starks / Jason Kackley / Al Guynes (GSK) Chris Green / Larry Scott (TPS)

dalepartners.com baileyarch.com Architects Who Know Education



Figure 1 – End pieces at every chair are unfinished



Figure 2 – Fill in around columns with similar color mastic for finished look



Figure 3 – Unfinished Ceiling



Figure 4 – Terrazzo repair is ongoing




Figure 5 – Unfinished Ceiling



Figure 6 – Rubber base missing at stair and wall



Figure 7 – Scarring below wax level from construction work needs to be buffed out



Figure 8 – Paint dripped down main hall below wax



Figure 9 – Paint dripped down main hall below wax



Figure 10 – Paint dripped down main hall below wax



Figure 11 – Paint dripped down main hall below wax



Figure 12 – Paint dripped down main hall below wax




Figure 13 – Paint dripped down main hall below wax




Figure 14 – Paint dripped down main hall below wax



Figure 15 – Burrs at cut outs create a hazard for young children and should be rounded over



Figure 16 – Installation creates a trip hazard; reinstall flush with concrete