

14 July 2021

18045-BOW Bowmar Elementary / Report Number 034

201 Park Court, Suite B

Contract

Paul Jackson & Son

Ridgeland, MS 39157

Date / Time

14 July 2021 / 10:30 AM

P 601.790.9432

Weather / Temp

Clear / 89 ° F

F 888.281.0547

Est % Complete

85%

One Jackson Place, Suite 250

Sched Conformance

+/- 00 days

188 East Capitol Street

Work in Progress

Floor Wax Installation, Plumbing Installation, Clean Up, Floor

Installation, Drywall Finish and Paint

Jackson, MS 39201-2100 P 601.352.5411

Present at Site

Jimmy White, PJS

F 601.352.5362

Paul Purser, DBA

Observations

Arriving on site, I entered the property from the main entrance. At the $\,$

exterior of the main entry, caulking has been installed at concrete joints.

Inside and upstairs, linoleum floor is being installed. Floor has been

prepped in these areas as is typical throughout this project.

Downstairs, workers are cleaning and waxing floors in many rooms.

Fenestration installers are also at work throughout. Painters are

finishing surfaces and performing touchups throughout.

P 228.374.1409

161 Lameuse Street, Suite 201

F 228.374.1409

Biloxi, MS 39530

Items to Verify
Action Required

None

Report By:

None

Paul Purser, AIA, LEED AP Dale | Bailey, an Association

cc: James Brock / Jimmy White (PJS)

Chad Shealy / Bill Sanderford (VWSD)

Gary Bailey / Jason Stewart / Mark Pipper (BPM)

Russ Blount / Travis Altsman / Abigail Raper / Candy Failor (DBA)

Tom Schaeffer / Will Grigg (M)

Kevin Starks / Jason Kackley / Al Guynes (GSK)

Chris Green / Larry Scott (TPS)

dalepartners.com baileyarch.com

Architects Who Know Education



Figure 1 – Caulking at New Concrete



Figure 2 – Caulking at New Concrete




Figure 3 – Caulking at New Concrete



Figure 4 – Auditorium is Being Used for Storage



Figure 5 – Floor Prep at Laminate Floor @ 2nd Floor



Figure 6 – Linoleum Floor Installation is Ongoing




Figure 7 – New Linoleum Floor @ 2nd Floor



Figure 8 – Existing Floor Condition @ 2nd Floor



Figure 9 – Floor Wax Installation is Ongoing in Some Rooms



Figure 10 – Tiled wall at Boys Room



Figure 11 – Sink on left in Boys is Crooked and Requires Adjustment



Figure 12 – Window Progress at Cafeteria Wall



Figure 13 – Wall Patch and Repair in Cafeteria



Figure 14 – New ADA ramps installed and Wood Finished



Figure 15 – Blind Installation is Ongoing



Figure 16 – Blinds Installed




Figure 17 – Doors Require Adjustment; Also stationary leaf requires flush bolt



Figure 18 – Gates Installed at Breezeway