

Architect's Field Report

201 Park Court, Suite B

16 October 2019

Date / Time

Ridgeland, MS 39157

18043-BW Beechwood Elementary / Report Number 004

P 601.790.9432 F 888.281.0547

Contract Thrash Construction

15 October 2019 / 4:30 PM

One Jackson Place, Suite 250

Weather / Temp Rain / 70 ° F

188 East Capitol Street

10%

Jackson, MS 39201-2100

Est % Complete 10

P 601.352.5411

Sched Conformance +/- 00 days

F 601.352.5362

Work in Progress None

161 Lameuse Street, Suite 201

3

Biloxi, MS 39530

Present at Site Paul Purser, DBA

P 228.374.1409

F 228.374.1414

Arriving on site, Rain began in earnest. I walked interior for Building 1.

(1, 1013 37330

Most Demo has been performed save a couple of rooms.

Observations

Where 2x2 Ceilings have been reinstalled, audio tiles have not been

refitted around audio equipment.

At the most Southern Corner room, there is a leak but the 2x2 ceiling has

not been reinstalled.

At the most Eastern Corner room, there is also a leak but the 2x2 tile has

been reinstalled and is now damaged.

Items to Verify

None

Action Required

None

Report By:

Paul Purser, AIA, LEED AP, Partner Dale | Bailey, an Association

cc: Luke Walker (TC)

Chad Shealy / Shaquita Burke / Bill Sanderford (VWSD)

Gary Bailey / Jason Stewart / Mark Pipper (BPM)

Russ Blount / Shelby Mitchell / Candy Failor (DBA)

Blake Mendrop (M)

Jason Kackley / Al Guynes (GSK)

Chris Green / Larry Scott (TPS)

dalepartners.com baileyarch.com

Architects Who Know Education



Figure 1 – Entry Hall South



Figure 2 – Administration Office




Figure 3 – Teacher Area



Figure 4 – Hanging Wire



Figure 5 – Southwest Main Hall




Figure 6 – Off Center Lighting




Figure 7 – Proper Alignment of Lighting



Figure 8 – Unfinished Audio Installation



Figure 9 – Off-Center Lighting



Figure 10 – Leak in South Corner Classroom



Figure 11 – Angled Lighting (Needs Adjustment)




Figure 12 – Note Gap Between Light and Tiles is more on Left than Right



Figure 13 – New Grid On North Side of Main Hall



Figure 14 – Leak at East Corner Classroom



Figure 15 – Lighting Off alignment by 3~ inches




Figure 16 – Offset Lighting



Figure 17 – Example of Room Demoed with New Grid Installed



Figure 18 – Grid Installation Missing Corner