

Architect's Field Report

T. Doug Dale, AIA

Jeffrey R. Barnes, AIA

Leigh G. Jaunsen, AIA, LEED AP

Russ S. Blount, AIA, LEED AP

Jason M. Agostinelli, AIA

In memory of Michael A. Barranco, AIA 1962-2011

28 July 2022

15094 Community Bank Headquarters / Report Number 038

Contract Fountain Construction Company, Inc.

Date / Time 28 July 2022 / 11:30 AM

Cloudy / 94 ° F Weather / Temp

Present at Site Stan Green, FCC

Paul Purser, Dale Partners Architects

Observations I walked the site to review conformance to schedule. Below are items

near today that should be in progress or complete.

First floor lobby hac been cleaned and appears in good order as far as the floor is concerned. Walk off mats have not been installed yet, however. Drywall to receive wood and temporarily to be painted ceiling

white are still awaiting finishing. Entries are still awaiting glass

The north stairwell is fully carpeted.

The third floor is clean and I was able to mark off 4 punch list items. There are 18 items still open on the punch list for the 3rd floor.

At the fourth floor, all wood floors have been stained and have received urethane. Ceilings in executive office appear complete. Flooring work is ongoing at the lobby. Millwork is ongoing as well. Also, wall covering

installation. Carpet has been laid in the board room.

I came around lunch so not many on the site, but I did speak with Stan

and he mentioned people were there but just at lunch.

Items to Verify None.

Action Required None.

Report By:

cc:

Paul Purser

AIA, Architect, Dale Partners Architects, P.A.

DALE PARTNERS ARCHITECTS, P.A.

Architecture = Interiors = Planning

One Jackson Place, Suite 250 188 East Capitol Street Jackson, MS 39201-2100

P 601.352.5411 • f 601.352.5362

161 Lameuse Street, Suite 201 Biloxi, MS 39530

P 228.374.1409 • f 228.374.1414

dalepartners.com

Jim White, Community Bank

Ryan Puckett, Community Bank

Russ Blount, AIA, Dale Partners Architects Brad Fountain, Fountain Construction Robert Clay, Fountain Construction



Figure 1 – 1st Floor Entry Progressp




Figure 2 – 1st Floor Clean Lobby




Figure 3 – 1st Floor Clean Lobby



Figure 4 – 1st Floor Clean Lobby



Figure $5 - 1^{st}$ Floor Lobby Ceilings



Figure 6 – 1st Floor Workroom Progress



Figure 7 – 1st Floor Break Progress



Figure 8 – Bank Area 1st Floor



Figure 9 – 3rd Floor lobby




Figure 10 – Repair at 3rd floor wall still has visible deformities



Figure 11 – Millwork is Ongoing




Figure 12 – Wall Covering progress



Figure 13 – Board Room Progress



Figure 14 – Wood Floor, Drying



Figure 15 – Finished Wood Floor



Figure 16 – Small Conference Progress



Figure 17 – Executive Office Ceilings



Figure 18 – Executive Office Ceilings