DALE PARTNERS

Architect's Field Report

22 October 2021

T. Doug Dale, AIA Jeffrey R. Barnes, AIA Leigh G. Jaunsen, AIA, LEED AP Russ S. Blount, AIA, LEED AP Jason M. Agostinelli, AIA

> In memory of Michael A. Barranco, AIA 1962-2011

| 15094 Community Bank Headquarters / Report Number 028 | |
|---|--|
| Contract | Fountain Construction Company, Inc. |
| Date / Time | 22 October 2021 / 2:30 PM |
| Weather / Temp | Partly cloudy / 82 ° F |
| Present at Site | Sheetrock Finishers, Carpenters, Electricians, Glass/Frame Installers, Mechanical Installers Paul Purser, Dale Partners Architects |
| Observations | Arriving on site, I walked the exterior. Storefront installation is ongoing and the storefront installer was on site. |
| | At the interior, power is on and electricians were working on lighting connections. |
| | At the upper floors, drywall finishing and painting is ongoing. Base board installation has begun in some rooms. |
| Items to Verify | None. |
| Action Required | None. |
| Report By: | Paul Purser, AIA, Architect, Dale Partners Architects, P.A. |

CC:

Jim White, Community Bank Ryan Puckett, Community Bank Russ Blount, AIA, Dale Partners Architects Brad Fountain, Fountain Construction Robert Clay, Fountain Construction

DALE PARTNERS ARCHITECTS, P.A.

Architecture = Interiors = Planning

One Jackson Place, Suite 250 188 East Capitol Street Jackson, MS 39201-2100

P 601.352.5411 = f 601.352.5362

161 Lameuse Street, Suite 201 Biloxi, MS 39530

P 228.374.1409 **•** f 228.374.1414

dalepartners.com



Figure 1 – West Façade Progress



Figure 2 – North Façade Progress



Figure 3 – East Facade



Figure 4 – South Façade




Figure 5 – Effervescence showing at 3rd story panel when water was received in wall; this will require cleaning; also, have sealant contractor confirm water tightness




Figure 6 – Panel Rework at the drive thru is ongoing




Figure 7 – Panel Rework at the drive thru is ongoing



Figure 8 – Electrical is Ongoing



Figure 9 – Storefront install is ongoing



Figure 10 – Drywall is ongoing



Figure 11 – Base trim install has begun



Figure 12 – Roof work in ongoing