

Architect's Field Report

T. Doug Dale, AIA

Jeffrey R. Barnes, AIA

Leigh G. Jaunsen, AIA, LEED AP

Russ S. Blount, AIA, LEED AP

Jason M. Agostinelli, AIA

In memory of Michael A. Barranco, AIA 1962-2011 21 July 2021

15094 Community Bank Headquarters / Report Number 017

Contract Fountain Construction Company, Inc.

Date / Time 21 July 2021 / 12:00 AM

Weather / Temp Partly cloudy / 84 ° F

Present at Site Curtainwall Installers, Metro Mechanical, Electricians, Masons

Stan Green, Fountain Co

Paul Purser, Dale Partners Architects

Observations On site, workers were installing prefabricated curtain wall frames into

panel openings on the west side of the building. I measured existing gaps between panels and frames and did not see any that exceed 1"; per manufacturers documents concerning sealants (DOW), any gaps over 1"

require technical assistance by their regional service center.

Framing and drywall are ongoing throughout the building.

Workers from Metro Mechanical were working on the North end of the

building, tying in cooling tower piping.

Items to Verify None.

Action Required None.

Report By: Paul Purser, AIA, Architect

Dale Partners Architects, P.A.

CC:

Jim White, Community Bank Ryan Puckett, Community Bank

Russ Blount, AIA, Dale Partners Architects Brad Fountain, Fountain Construction Robert Clay, Fountain Construction

DALE PARTNERS ARCHITECTS, P.A.

Architecture = Interiors = Planning

One Jackson Place, Suite 250 188 East Capitol Street Jackson, MS 39201-2100

P 601.352.5411 • f 601.352.5362

161 Lameuse Street, Suite 201 Biloxi, MS 39530

P 228.374.1409 • f 228.374.1414

dalepartners.com



Figure 1 – Front Façade Progress



Figure 2 – West Curtainwall Installation is Ongoing



Figure 3 – Swept 1st Floor; Elevator Parts Stored Here




Figure 4 – South Façade Masonry is Ongoing




Figure 5 – Bracing at Drive Thru Canopy



Figure 6 – Bracing at Drive Thru Canopy



Figure 7 – Bracing at Drive Thru Canopy



Figure 8 – Bracing at Drive Thru Canopy



Figure 9 – East Façade Progress




Figure 10 – Drywall Installation at North Stairwell




Figure 11 – 2nd Floor Bathroom



Figure 12 – 2nd Floor Bathroom Carriers



Figure 13 – North Façade Progress



Figure 14 – Below Ground Work at North Facade