DALE PARTNERS

Architect's Field Report

15094 Community Bank Headquarters / Report Number 015

6 July 2021

T. Doug Dale, AIA Jeffrey R. Barnes, AIA Leigh G. Jaunsen, AIA, LEED AP Russ S. Blount, AIA, LEED AP Jason M. Agostinelli, AIA

> In memory of Michael A. Barranco, AIA 1962-2011

Contract	Fountain Construction Company, Inc.
Date / Time	28 June 2021 / 12:30 PM
Weather / Temp	Partly cloudy / 86 ° F
Present at Site	Drywall Finishers, Framers, Cleaners Paul Purser, Dale Partners Architects
Observations	At the north Façade, some progress has been made at glazing. Glass is about 60% installed.
	At the interior, most work was taking place at the 4 th floor. Framing and drywall installation as well as cleanup was ongoing here.
	Humidity today was at 63% and the temperature at 86 degrees; moisture in the air at this level is about 0.016 lbs which is high. After the building is dried in and HVAC is running, an extended drying period should be considered prior to installing finishes.
	Progress on the North façade is slow; it appears to me that a lack of personnel is the main issue as when I've seen people on site, things do get accomplished, however, I am not seeing many on site. I know you're doing your best to push subs, and please continue to do so.
Items to Verify	None.
Action Required	None.
Report By:	Paul Purser, AIA, Architect Dale Partners Architects, P.A.

DALE PARTNERS ARCHITECTS, P.A. CC:

Architecture - Interiors - Planning

One Jackson Place, Suite 250 188 East Capitol Street Jackson, MS 39201-2100

P 601.352.5411 • f 601.352.5362

161 Lameuse Street, Suite 201 Biloxi, MS 39530

P 228.374.1409 • f 228.374.1414

Jim White, Community Bank Ryan Puckett, Community Bank Russ Blount, AIA, Dale Partners Architects Brad Fountain, Fountain Construction Robert Clay, Fountain Construction



Figure 1 – Front Façade Progress



Figure 2 – Glazing Progress at North Facade



Figure 3 – Glazing Progress at North Facade



Figure 4 – NE Patch looks much better



Figure 5 – Masonry is Ongoing




Figure 6 – Corner Framing needs to be locked in with neighboring member at NE corner at 2^{nd} Floor



Figure 7 – Electrical at 3rd Floor 3010



Figure 8 – Drywall finishing at 3rd Floor




Figure 9 – Drywall finishing at 3rd Floor



Figure 10 – Drywall finishing at 3rd Floor



Figure 11 – Drywall finishing is also in progress at 4th floor



Figure 12 – Progress at Front Façade on the $1^{\mbox{st}}$



Figure 13 – Framing at Boardroom is Ongoing



Figure 14 – 4th Floor Northeast section drywall is ongoing




Figure 15 – Drywall Install is Ongoing at 4th Floor



Figure 16 – 4th Floor Bathroom Bank continued Framing



Figure 17 – South Section of Fourth Floor drywall install still ongoing




Figure 18 – 4th Floor Bathroom Bank continued Framing