

Architect's Field Report

T. Doug Dale, AIA

Jeffrey R. Barnes, AIA

Leigh G. Jaunsen, AIA, LEED AP

Russ S. Blount, AIA, LEED AP

Jason M. Agostinelli, AIA

In memory of Michael A. Barranco, AIA 1962-2011 29 April 2021

15094 Community Bank Headquarters

Contract Fountain Construction Company, Inc.

Date / Time 28 April 2021 / 1:30 PM

Weather / Temp Sunny / 84 ° F

Present at Site Robert Clay, FCC

Stan Green, FCC

Masons, Mechanical Installers, Framers, Insulators

Paul Purser, Dale Partners Architects

southwest corner. Bricks are set but still need mortar between.

Sealant work is ongoing. I ran into Stan Green at the east side of the building. He mentioned the sealant contractor is in need of red sealant

to move forward. He didn't give a timeframe.

At the interior, insulation was in progress for both ducting and roof drain pipes. Framers were also at the fourth floor continuing their work.

Items to Verify No

Action Required None.

Report By:

None.

on required 110

Paul Purser, AIA, Architect Dale Partners Architects, P.A.

cc: Jim White, Community Bank Ryan Puckett, Community Bank Russ Blount, AIA, Dale Partners Architects Brad Fountain, Fountain Construction Robert Clay, Fountain Construction

DALE PARTNERS ARCHITECTS, P.A.

Architecture = Interiors = Planning

One Jackson Place, Suite 250 188 East Capitol Street Jackson, MS 39201-2100

P 601.352.5411 • f 601.352.5362

161 Lameuse Street, Suite 201 Biloxi, MS 39530

P 228.374.1409 • f 228.374.1414

dalepartners.com




Figure 1 – SW Corner Brick Progress




Figure 2 – White Sealant here looks good



Figure 3 – Sealant Progress Stalled due to Shortage of Material



Figure 4 – Example of Red Sealant at Panels Looks Good



Figure 5 – Sealant Progress



Figure 6 – Electrical Conduit to Transformer installed



Figure 7 – Drive Thru Progress



Figure 8 – Precast on Site Ready to Install




Figure 9 – Mechanical Work is Ongoing



Figure 10 – Drywall at Shafts




Figure 11 – Drywall at Shafts



Figure 12 – Sprinkler Risers Protected



Figure 13 – 2nd Floor Progress



Figure 14 – 2nd Floor Progress



Figure 15 – Fourth Floor Framing is Ongoing




Figure 16 – 3rd Floor Framing Progress




Figure 17 – Fourth Floor Framing is Ongoing




Figure 18 – Duct Insulation is Ongoing